F A B T E X[®]

Pillows

The single most effective element for adding color, pattern, texture and style to a bed, we create covers for all types of pillows (sleeping, throw, bolster, or sham) using durable, washable fabric.



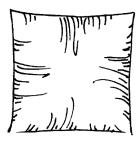
Specifications

| Style | Standard Knife Edge Knife Edge with Cord Edge Knife Edge—Chop Mitered Flange Cord Edge with Button Mitered Flange with Cord | | | | |
|-----------|----------------------------------------------------------------------------------------------------------------------------------------------------------------------------------------------|--|--|--|--|
| Enclosure | Standard: closed edge Optional on pillows and shams: c in between welt or detail braid we | | | | |
| Welt | 1/4", 1/2" or 1" self welt, closed edge | | | | |
| Options | Trims and braids as specified | | | | |


Yardage

For solid or print fabrics which have both vertical and horizontal repeats of less than 27".


| Pillow size | No trim | With welt | Flange | With 2-3" Self lined ruffle |
|-------------|---------|-----------|---------|--------------------------------|
| 18" × 18" | 0.8 yd | 1 yd | 1.1 yds | 1.3 yds |
| 20" × 20" | 0.8 yd | 1.1 yds | 1.3 yds | 1.5 yds |
| 24" × 24" | 0.8 yd | 1.2 yds | 1.5 yds | 1.7 yds |



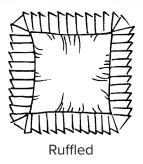
Standard Knife Edge



Knife Edge-Chop




Cord Edge with Button

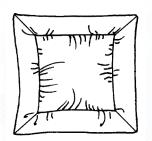





Tasseled Corners



Knife Edge with Cord Edge



Mitered Flange



Mitered Flange with Cord



Turkish Corners



Round with Ruffle

Bolsters & Cushions


Specifications

| Style | Cylindrical with welt trim Cylindrical with welt trim and button Tootsie roll Rectangular with welt trim Wedge with welt trim | | | | |
|-----------|---------------------------------------------------------------------------------------------------------------------------------------------------------------------------------------|--|--|--|--|
| Enclosure | All bolsters include zipper and/or welt closure | | | | |
| Fill | Bolsters will have a foam core covered by a light polyester fiberfill for softness | | | | |
| Welt | 1/4", 1/2" or 1" self welt | | | | |
| Options | Trims and braids as specified | | | | |

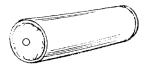
Yardage

For solid or print fabrics which have both vertical and horizontal repeats of less than 27".

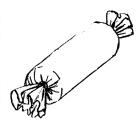
| Shape | Size | Yardage |
|-------------|---------------------------------|---------|
| Round | 9" x 36" | 2 yds |
| Wedge | 6 1/2" x 9 1/2" x 11 1/2" x 36" | 2 yds |
| Rectangular | 9" x 9" x 36" | 2 yds |



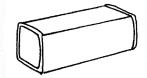
Cylindrical with Welt Trim



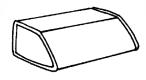
Cylindrical with Welt Trim and Button



Tootsie Roll



Rectangular with Welt Trim



Wedge with Welt Trim

Shams

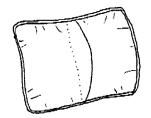
Specifications

| Style | Plain with pillowcase back Plain with zippers or welt Flange with or without pellon stiffener Flange with cord in center Quilted face with flange Ruffled with 1/4" welt in center Box pleated Double ruffled Double flanged |
|-----------|--------------------------------------------------------------------------------------------------------------------------------------------------------------------------------------------------------------------------------------------------------------------------------------------------------------------------|
| Enclosure | Standard: overlap Optional: concealed zipper or velcro in between welt or detail braid welt at inside perimeter |
| Welt | 1/4", 1/2" or 1" self welt, closed edge |
| Options | Front and/or back of the sham can be quilted or unquilted; trims and braids as specified |

Yardage

For solid or print fabrics which have both vertical and horizontal repeats of less than 27".

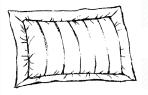
| · · · · | Size | Plain | Welt | Flange | Welt & Flange | Ruffle | Ruffle & Welt | Box Pleat | Double Ruffle or Flange |
|---------|-----------|---------|---------|---------|------------------|---------|------------------|--------------|-------------------------------|
| Full | 27" × 21" | 1.5 yds | 1.5 yds | 1.8 yds | 2.0 yds | 2.4 yds | 2.7 yds | 2.7 yds | 3.3 yds |
| Queen | 30" × 21" | 2 yds | 2 yds | 2.3 yds | 2.5 yds | 3.1 yds | 3.4 yds | 3.7 yds | 4.8 yds |
| King | 36" x 21" | 2 yds | 2 yds | 2.5 yds | 2.7 yds | 3.1 yds | 3.4 yds | 3.7 yds | 4.8 yds |



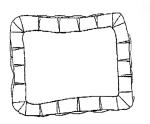
Plain with pillowcase back




Flange with or without pellon stiffener



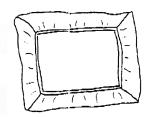
Quilted face with flange




Box pleated




Plain with zippers or welt




Flange with cord in center



Ruffled with 1/4" welt in center



Double ruffled



Double flanged